


H5
Video Wall Splicer



**Specifications** 

## **Change History**

Document Version	Release Date	Description	
V1.10.0	2023-08-18	Added the descriptions of the following cards:	
		H_4xHDBaseT input card	
		H_2xAudio input+2xAudio output card	
		H_4x3G-SDI output card	
		H_4xHDBaseT output card	
V1.9.0	2023-03-06	Updated the appearance of the H_1xHDMI2.0+1xDP1.2 input card.	
V1.8.0	2023-02-17	Added the description of the H_4xfiber sending card.	
V1.7.0	2022-12-05	<ul> <li>Added the descriptions of the H_4xDVI output card, H_4xHDMI output card and H_1xHDMI2.0 output card.</li> <li>Updated the decoding capability description of the H_2xRJ45 IP input card.</li> </ul>	
V1.6.0	2022-04-30	<ul> <li>Added the section of Notes and Cautions.</li> <li>Updated the certifications.</li> <li>Added the description of the H_1xDP1.2 input card.</li> </ul>	
V1.5.0	2021-04-30	Added the description of the H_1xHDMI2.0 input card.	

## Introduction

The H5 is NovaStar's newest generation of video wall splicer, featuring excellent image quality and designed especially for fine-pitch LED screens. The H5 can work as splicing processors that integrate both video processing and video control capabilities, or work as pure splicing processors. The whole unit adopts a modular and plug-in design, and allows for flexible configuration and hot swapping of input and output cards. Thanks to excellent features and stable performance, the H5 can be widely used in a variety of applications, such as energy and power, judicial departments and prisons, military command, water conservancy and hydrology, meteorologic earthquake prediction, enterprise management, metallurgy of steel, banking and finance, national defense, public security traffic management, exhibitions and presentations, production scheduling, radio and television, educational and scientific research, as well as stage rental applications.

Based on the powerful hardware FPGA system architecture, with a modular and plug-in design, the H5 features a stable and highly efficient pure hardware architecture, and provides a variety of connector modules for flexible and personalized configuration, allowing for easy maintenance and low failure rate. The H5 provides the industry-standard input connectors, including HDMI, DVI, DP, VGA, CVBS, SDI and IP, and supports 10-bit video source input and processing, as well as 4K high-definition inputs and outputs. The H5 also provides three kinds of LED 4K sending cards, allowing for the backup between the OPT ports and Ethernet ports as well as ultra-long distance transmission. Moreover, the H5 supports multi-screen and multi-layer management, input and output EDID management and monitoring, input source renaming, BKG and OSD settings and more, bringing you a rich image construction experience.

In addition, the H5 adopts the B/S architecture and supports cross-platform, cross-system access and control without the need to install an application program. On a Windows, Mac, iOS, Android or Linux platform, online collaboration of multiple users is supported and the Web page response speed is very fast, which greatly improves on-site setup efficiency. What's more, the H5 supports online firmware update, allowing for easy hardware update on a PC.

## **Certifications**

CCC, CE, FCC, IC, KC, RCM, UKCA, UL, CB, NOM, CMIM

If the product does not have the relevant certifications required by the countries or regions where it is to be sold, please contact NovaStar to confirm or address the problem. Otherwise, the customer shall be responsible for the legal risks caused or NovaStar has the right to claim compensation.



## **Features**

## Modular and plug-in design, free combination at your will

- Three kinds of LED 4K sending cards
  - H\_20xRJ45 sending card loads up to 13,000,000 pixels.
  - H\_16xRJ45+2xfiber sending card loads up to 10,400,000 pixels and provides two OPT ports that copy the outputs on Ethernet ports.
  - H\_4xfiber sending card loads up to 20,800,000 pixels and supports three working modes, including independent, copy and backup.
  - The three cards mentioned above cannot be used together to load the same screen.
- Multi-capacity configuration on a single card slot

- 4x 2Kx1K@60Hz
- 2x 4K×1K@60Hz
- 1x 4K×2K@60Hz
- Simple screen configuration using a single card and connector
- Online status monitoring of all input and output cards
- Hot-swappable input and output cards
- H\_2xRJ45 IP input card supports up to 512 IP camera inputs and input mosaic.
- Auto decryption of HDCP-encrypted sources
- Decimal frame rates supported
- HDR10 and HLG processing

## Multi-screen management for centralized control

- Each screen can have its own output resolution.
- Output mosaic

Adopts the frame synchronization technology, which ensures all the output connectors output the image synchronously, and the image is complete and played smoothly, without any stuck, frame loss, tearing or piecing.

Irregular screen configuration

Supports irregular rectangle mosaic without any limitations.

- Input source grouping management
- Eye saver mode

Display the image in a warmer but less bright way to relieve eye strain.

LCD bezel compensation

## Diverse display possibilities for flexible configuration

Multi-layer display

A single card supports 16x 2K layers, 8x DL layers or 4x 4K layers.

All layers support cross-connector output and the layer quantity is not reduced for crossconnector output.

High-definition scrolling text

Customize the scrolling text content, such as slogans or notification messages, and set the text style, scrolling direction and speed.

Up to 2,000 presets

Fade effect and seamless switching supported, less than 60ms preset switching duration

Scheduled playback of preset playlist

Set whether to add the presets to playlist, which is ideal for monitoring, exhibitions, presentations, and other applications.

- OSD settings on a single screen and adjustable OSD transparency
- BKG settings

BKG images do not occupy the layer resources.

The max. width and height of a BKG image is up to 15K and 8K respectively.

Channel logo management

Set a text or image logo for identifying the input source.

 Input source cropping and renaming after cropping

Crop any input source image and form a new input source after cropping.

- HDR and 10-bit video processing, allowing for a more exquisite and clear image
- Color adjustment

Output connector color and screen color adjustable, including the brightness, contrast, saturation, hue and Gamma

- XR scenario control
- 3D function

Work with NovaStar's 3D emitter – EMT200 to enjoy the 3D visual effect.

Low latency

Reduce the latency from the input source to the receiving card to as low as 1 frame.



## Web-page control, easy, friendly and convenient

Web control

Real-time response and 1000M/100M selfadaptive network control, allowing for multi-user collaboration

- Monitoring of inputs and outputs on Web page
- Firmware update on Web page
- Ark Visualized Management and Control Platform app control on pad device

## Status monitoring and redundant power supply for better stability and reliability

- Self-test for fault detection
- Auto monitoring and alarms
   Supports hardware monitoring, such as fan rotation speed, module temperature and voltage, running status, and sends fault alarms if necessary.
- Supports an optional power supply for higher system reliability.
- Backup design
  - Backup between devices
  - Backup between LED 4K sending cards

## **Appearance**

### **Front Panel**



\*The picture shown is for illustration purpose only. Actual product may vary due to product enhancement.

#### Notes:

- This product can only be placed horizontally. Do not mount vertically or upside-down.
- The product can be mounted in a standard 19-inch rack capable of withstanding at least four times the total weight of the mounted equipment. Eight M5 screws should be used to fix the product.

Name	Description
LCD screen	Touchscreen displays the menus, submenus and messages, as well as device status and monitoring information, and allows you to perform all the operations at your fingertips.



#### **Rear Panel**



\*The picture shown is for illustration purpose only. Actual product may vary due to product enhancement.

#### Notes:

- The silkscreen marking "I-x" indicates the slot is dedicated to the input card. "I" stands for input and "x" stands for the slot number. For example, "I-1" indicates this slot is the 1st input slot and for installing an input card only.
- The silkscreen marking "O-x" indicates the slot is dedicated to the output card. "O" stands for output and "x" stands for the slot number. For example, "O-10" indicates this slot is the 10th output slot and for installing an output card only.
- The silkscreen marking "MVR" indicates the slot is dedicated to the preview card only.

## **Input Card**

H\_4xDVI input card



Support for single link and dual link input modes, and 10-bit input source

HDCP 1.4 compliant

Does not support interlaced signal input.

- Single link mode:
  - Four DVI connectors are all used for input.
  - Each connector supports the maximum resolution of 2048x1152@60Hz and the minimum resolution of 800x600@60Hz.
  - Custom resolutions:

Max. width: 2560 pixels (2560×972@60Hz)

Max. height: 2560 pixels (884x2560@60Hz)

- Dual link mode:
  - Connectors 2 and 4 are used for input, and connectors 1 and 3 are unavailable.
  - Each connector supports the maximum resolution of 3840×1080@60Hz and the minimum resolution of 800×600@60Hz.
  - Custom resolutions:

Max. width: 3840 pixels (3840x1124@60Hz)

Max. height: 4095 pixels (1014x4095@60Hz)

Status LEDs:

On: The input source is accessed normally.

• Off: No input source is accessed or the input source is abnormal. Specifications: • Weight: 550 g • Dimensions: 193 mm x 247.12 mm x 21.15 mm • Power consumption: 9.4 W H\_4xHDMI input card Support for 10-bit input source. Does not support interlaced signal input. For HDMI 1.3 inputs: • Four connectors are all used for input. • Each connector supports the maximum resolution of 2048 x 1152@60Hz, and the minimum resolution of 800 × 600@60Hz. · Custom resolutions: Max. width: 2560 pixels (2560 × 972@60Hz) Max. height: 2560 pixels (884 x 2560@60Hz) • HDCP 1.4 compliant For HDMI 1.4 inputs: • Two HDMI 1.4 connectors are used for input, but two HDMI 1.3 connectors are unavailable. • Each connector supports the maximum resolution of 3840x1080@60Hz. • Custom resolutions: Max. width: 3840 pixels (3840×1124@60Hz) Max. height: 4095 pixels (1014x4095@60Hz) • HDCP 1.4 compliant Status LEDs: • On: The input source is accessed normally. • Off: No input source is accessed or the input source is abnormal. Specifications: Weight: 550 g • Dimensions: 193 mm x 247.12 mm x 21.15 mm • Power consumption: 9.3 W H\_1xHDMI2.0+1xDP1.2 input card Only one connector can be used each time. Set to use which connector on the Web page. The default option is HDMI 2.0 connector. Does not support interlaced signal input. • 1x HDMI 2.0 Backward compatible with HDMI 1.4 and HDMI 1.3 Supports the maximum resolution of 3840 x 2160@60Hz. - HDCP 2.2 compliant Custom resolutions: Max. width: 4092 pixels (4092x2261@60Hz)

Max. height: 4095 pixels (2188x4095@60Hz) • 1x DP 1.2 Backward compatible with DP 1.1 Supports the maximum resolution of 4096x2160@60Hz or 8192x1080@60Hz. HDCP 2.2 compliant Custom resolutions: Max. width: 8192 pixels (8192×1146@60Hz) Max. height: 4095 pixels (2188×4095@60Hz) Status LEDs: • On: The input source is accessed normally. • Off: No input source is accessed or the input source is abnormal. Specifications: • Weight: 550 g • Dimensions: 193 mm × 247.12 mm × 21.15 mm • Power consumption: 9.6 W H\_2xRJ45 IP input card 2x RJ45 Gigabit Ethernet ports Support for interlaced signal input • Supported protocols: RTSP, GB28181 and ONVIF Supported coding formats: H.264 and H.265 • Single card decoding capability: - 4x 4K×2K - 8x 4Kx1K - 16x 2Kx1K • DHCP compliant Specifications: • Weight: 550 g • Dimensions: 193 mm × 247.12 mm × 21.15 mm • Power consumption: 11.5 W H\_4x3G SDI input card 4x 3G-SDI Backward compatible with HD-SDI and SD-SDI • Supports ST-424 (3G), ST-292 (HD) and SMPTE 259 SD. • Each connector supports the maximum resolution of 1920x1080@60Hz. • Supports 1080i/576i/480i de-interlacing processing. Status LEDs: • On: The input source is accessed normally. • Off: No input source is accessed or the input source is abnormal. Specifications: • Weight: 550 g • Dimensions: 193 mm x 247.12 mm x 21.15 mm Power consumption: 12.6 W

## H\_2xCVBS+2xVGA input card 2x VGA • Each connector supports the maximum resolution of 1920x1200@60Hz. 2x CVBS • Supports PAL and NTSC. Status LEDs: • On: The input source is accessed normally. • Off: No input source is accessed or the input source is abnormal. Specifications: • Weight: 550 g • Dimensions: 193 mm x 247.12 mm x 21.15 mm • Power consumption: 9.3 W H\_4xVGA input card 4x VGA • Each connector supports the maximum resolution of 1920x1200@60Hz. Status LEDs: • On: The input source is accessed normally. • Off: No input source is accessed or the input source is abnormal. Specifications: • Weight: 550 g • Dimensions: 193 mm x 247.12 mm x 21.15 mm • Power consumption: 16.2 W H\_2xDP1.1 input card 2x DP1.1 • Each connector supports the maximum resolution of 3840×1080@60Hz or 3840×2160@30Hz. • Custom resolutions: Max. width: 3840 pixels (3840×1124@60Hz) Max. height: 4095 pixels (1014x4095@60Hz) • Supports 8-bit and 10-bit inputs. • Does not support interlaced signal input. • HDCP 1.3 compliant Status LEDs: • On: The input source is accessed normally. • Off: No input source is accessed or the input source is abnormal. Specifications: • Weight: 550 g • Dimensions: 193 mm x 247.12 mm x 21.15 mm • Power consumption: 11.5 W

# H\_1xDP1.2 input card 1x DP 1.2 Backward compatible with DP 1.1 • Each connector supports the maximum resolution of 4096x2160@60Hz or 8192×1080@60Hz. • Custom resolutions: Max. width: 8192 pixels (8192×1146@60Hz) Max. height: 4095 pixels (2188×4095@60Hz) • HDCP 2.2 compliant. Status LEDs: • On: The input source is accessed normally. • Off: No input source is accessed or the input source is abnormal. Specifications: • Weight: 550 g Dimensions: 193 mm x 247.12 mm x 21.15 mm Power consumption: 9.4 W H\_1x12G SDI input card • 1x 12G-SDI IN Backward compatible with 6G-SDI, 3G-SDI, HD-SDI and SD-SDI Supports ST-2082-1 (12G), ST-2081-1 (6G), ST-424 (3G), ST-292 (HD) and SMPTE 259 SD. Each connector supports the maximum resolution of 4096x2160@60Hz. Supports 1080i/576i/480i de-interlacing processing. Does not support input resolution and bit depth settings. • 1x 12G-SDI LOOP Loop out the 12G-SDI signal.

- Status LEDs:
  - On: The input or loop output is connected normally.
  - Off: No input or loop output is connected or the input or loop output is abnormal.

#### Specifications:

- Weight: 550 g
- Dimensions: 193 mm x 247.12 mm x 21.15 mm
- Power consumption: 12 W

### H\_1xHDMI2.0 input card



#### 1x HDMI 2.0

- Backward compatible with HDMI 1.4 and HDMI 1.3
- Each connector supports the maximum resolution of 3840 x 2160@60Hz.
- HDCP 2.2 compliant.
- Custom resolutions:
  - Max. width: 4092 pixels (4092x2261@60Hz)
  - Max. height: 4095 pixels (2188×4095@60Hz)
- Status LEDs:

On: The input source is accessed normally.

Off: No input source is accessed or the input source is abnormal.

#### Specifications:

Weight: 550 g

• Dimensions: 193 mm × 247.12 mm × 21.15 mm

• Power consumption: 9.3 W

#### H\_2xAudio input+2xAudio output card



Single channel: 4x phoenix audio inputs, 4x phoenix audio outputs

Dual channel: 2x phoenix audio inputs, 2x phoenix audio outputs

- Audio sampling rate: 48 kHz
- When the single channel balanced audio is used as the audio source, both the input and output audio channels are four.
- When the dual channel balanced audio is used as the audio source, both the input and output channels will be halved.
- Output the accompanied audio of the video input connector and the audio of the audio input card.
- Output volume adjustment and one-click mute function supported
- Switching between the single channel and dual channel
- Audio output delay supported

#### Specifications:

Weight: 550 g

• Dimensions: 193 mm x 247.12 mm x 21.15 mm

Power consumption: 6 W

# H\_4xHDBaseT input card



#### 4x RJ45 Gigabit Ethernet ports

Support for single link and dual link input modes, and accompanied audio

- Single link input:
  - Four connectors are all available for input.
  - Each connector supports the maximum resolution of 1920x1080@60Hz.
  - Custom resolution:

Max. width: 2560 pixels (2560×983@60Hz)

Max. height: 2560 pixels (884x2560@60Hz)

HDCP 1.4 compliant

- Dual link input:
  - Connector 2 and 4 are available for input.
  - Each connector supports the maximum resolution of 3840x2160@30Hz.
  - Custom resolution:

Max. width: 3840 pixels (3840×1202@60Hz)

Max. height: 3840 pixels (1092x3840@60Hz)

- HDCP 1.4 compliant

#### Status LEDs:

- Green: Indicating the input source access status
  - On: The input source is accessed normally.
  - Off: No input source is accessed.

#### • Yellow: Indicating the input source status

- On: The input source is normal.
- Off: The input source has no signal or the input source is abnormal.
- Flashing: The connector is in communication.

#### Specifications:

- Weight: 500 g
- Dimensions: 193 mm x 247.12 mm x 21.15 mm
- Power consumption: 39 W

#### H\_STD I/O card

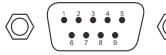


### This card can be installed into the input card slots.

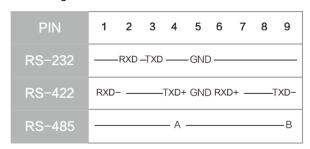
#### • 2x COM

Programmable RS422/RS485/RS232 ports that are used to control the devices that adopt RS422/RS485/RS232 protocol

COM port pins are shown as below:



Pin wirings are shown as below:



#### • 1x ETHERNET

- Control the device that is connected to this card.
- 10/100Mbps self-adaptive
- TCP/IP protocol and UDP/IP protocol supported

#### • 3x I/O

- Trigger the execution of the function requirements via programming.
- Input and output modes supported
- Pins 1, 2 and 3 can be set to either the input or output, and pin G is the common grounding pin for pins 1, 2 and 3.

#### • 3x RELAY OUT

- Connect to the relay to control the power on and off of the connected device.
- Voltage: 30 VDC, current: 3A at maximum
- Six pins are divided into three groups, which can be connected or disconnected via programming.

## • 3x IR OUT

- Programmable infrared control supported
- Pins 1, 2 and 3 are used for infrared emission, and pin G is the common grounding pin for pins 1, 2 and 3.

#### Specifications:

- Weight: 400 g
- Dimensions: 193 mm x 247.12 mm x 21.15 mm
- Power consumption: 1.2 W

## **Output Card**

#### H\_4xDVI output card



#### 4x SL-DVI

Support for single output and dual link output

- · Single link output:
  - Four connectors are all available for output.
  - Each connector supports the maximum resolution of 2048×1152@60Hz.
  - Custom resolutions:

Max. width: 2560 pixels (2560×972@60Hz)

Max. height: 2560 pixels (884×2560@60Hz)

- Supports 8-bit RGB 4:4:4/YCbCr 4:4:4/YCbCr 4:2:2 output.
- Supports 10-bit YCbCr 4:4:4 output.
- Dual link output:
  - Connectors 2 and 4 are available for output.

Connector 1 copies the output on connector 2, and connector 3 copies the output on connector 4.

- Adopts HDMI 1.4 protocol.
- Each connector supports the maximum resolution of 4096×2160@30Hz/3840×1080@60Hz.
- Custom resolutions:

Max. width: 4096 pixels (4096×1124@60Hz)

Max. height: 4096 pixels (1014×4096@60Hz)

- Supports 8-bit RGB 4:4:4/YCbCr 4:4:4/YCbCr 4:2:2 output.
- Supports 10-bit YCbCr 4:4:4 output.

#### Status LEDs:

- On: The output connector is connected normally.
- Off: The output connector is not connected.

#### Specifications:

- Weight: 500 g
- Dimensions: 193 mm x 247.12 mm x 21.15 mm
- Power consumption: 22.9 W

#### H\_4xHDMI output card



#### 4x HDMI 1.4

Support for single output and dual link output

- Single link output:
  - Four connectors are all available for output.
  - Each connector supports the maximum resolution of 2048×1152@60Hz.
  - Custom resolutions:

Max. width: 2560 pixels (2560×972@60Hz)

Max. height: 2560 pixels (884×2560@60Hz)

- Supports 8-bit RGB 4:4:4/YCbCr 4:4:4/YCbCr 4:2:2 output.
- Supports 10-bit RGB 4:4:4/YCbCr 4:4:4 output.
- Dual link output:
  - Connectors 2 and 4 are available for output.

Connector 1 copies the output on connector 2, and connector 3 copies the output on connector 4. Each connector supports the maximum resolution of 4096×2160@30Hz/3840×1080@60Hz. Custom resolutions: Max. width: 4096 pixels (4096×1124@60Hz) Max. height: 4096 pixels (1014×4096@60Hz) Supports 8-bit RGB 4:4:4/YCbCr 4:4:4/YCbCr 4:2:2 output. Supports 10-bit RGB 4:4:4/YCbCr 4:4:4 output. Status LEDs: • On: The output connector is connected normally. • Off: The output connector is not connected. Specifications: • Weight: 500 g Dimensions: 193 mm x 247.12 mm x 21.15 mm • Power consumption: 22.1 W H\_1xHDMI2.0 output OUT card HDMI 2.0(COPY 2x HDMI 2.0 Connector 2 copies the output on connector 1. The connector supports the maximum resolution of 8192×1080@60Hz/4096×2160@60Hz。 Custom resolutions: Max. width: 8192 pixels (8192×1146@60Hz) Max. height: 7680 pixels (1092×7680@60Hz) Supports 8-bit or 10-bit RGB 4:4:4/YCbCr 4:4:4/YCbCr 4:2:2 output. Status LEDs: On: The output connector is connected normally. Off: The output connector is not connected. Specifications: • Weight: 500 g • Dimensions: 193 mm × 247.12 mm × 21.15 mm Power consumption: 21 W H\_16xRJ45+2xfiber sending card OUT LED 4K sending card can load up to 10,400,000 pixels (max. width: 10,240 pixels, max. height: 10,240 pixels). This card occupies two slots. • 16x RJ45 Gigabit Ethernet outputs Bit depth: 8-bit A single Ethernet port loads up to 650,000 pixels. Bit depth: 10-bit A single Ethernet port loads up to 320,000 pixels. - Backup between Ethernet ports • 2x OPT outputs

- Support both SMF and MMF transmission.
- OPT 1 copies and outputs the data on Ethernet ports 1–8.
- OPT 2 copies and outputs the data on Ethernet ports 9–16.

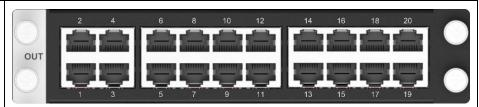
#### Specifications:

- Weight: 600 g
- Dimensions: 193 mm x 247.12 mm x 41.25 mm
- Power consumption: 34.2 W

#### Note:

For the optical module connected to the OPT port, you need to order or purchase separately.

# H\_20xRJ45 sending card



LED 4K sending card can load up to 13,000,000 pixels (max. width: 10,752 pixels, max. height: 10,752 pixels).

#### This card occupies two slots.

- 20x RJ45 Gigabit Ethernet outputs
  - Bit depth: 8-bit
    - A single Ethernet port loads up to 650,000 pixels.
  - Bit depth: 10-bit
    - A single Ethernet port loads up to 320,000 pixels.
- Backup between Ethernet ports

#### Specifications:

- Weight: 600 g
- Dimensions: 193 mm x 247.12 mm x 41.25 mm
- Power consumption: 40.1 W

#### H\_4xfiber sending card



#### 4x 10G OPT ports

This card can load up to 20,800,000 pixels (max. width: 16,384 pixels, max. height: 16,384 pixels)

- Independent, copy and backup modes are supported.
- SM and MM optical modules are both supported, with a transmission distance of up to 10 km.
- Supports 8-bit and 10-bit outputs.
- The optical module supports SFP+ encapsulation. The supported module specifications include the followings:
  - 10G SFP+ SR optical module
  - 10G SFP+ LR optical module

## Independent

Four OPT ports are all used for output and have the same loading capacity. The loading capacity of one port is equal to that of 8 Ethernet ports.

#### Copy

OPT 1 and OPT 2 are used for main output. OPT 3 copies the output on OPT 1, while OPT 4 copies the output on OPT 2.

#### Backup

OPT 1 and OPT 2 are used for main output. OPT 3 serves as the backup of OPT 1, while OPT 4 serves as the backup of OPT 2.

#### Specifications:

- Weight: 500 g
- Dimensions: 193 mm x 247.12 mm x 21.15 mm
- Power consumption: 39 W

#### Notes:

- Four 10G SFP+ LR optical modules are included with the card and are already installed into the OPT ports.
- When the screen is loaded by the H\_4xfiber sending card, the preset transition effect supports cut only.
- When the screen is loaded by the H\_4xfiber sending card, NovaLCT V5.4.4.6.CRM7401 is required for screen configurations.

#### H\_4x3G-SDI output card



#### 4x 3G-SDI

- Backward compatible with HD-SDI and SD-SDI output
- Each connector supports the maximum resolution of 1920x1080@60Hz.
- Supports 10-bit YCbCr 4:2:2 output.
- Supports Level A format only.
- Supports the following standard output resolutions:
  - PAL: 720×576i@50Hz
  - NTSC: 720×480i@59.94Hz
  - 1920×1080i@50/59.94/60Hz
  - 1280×720p@23.98/24/25/29.97/30/50/59.94/60Hz
  - 1920×1080p@23.98/24/25/29.97/30/50/59.94/60Hz

#### Specifications:

- Weight: 500 g
- Dimensions: 193 mm x 247.12 mm x 21.15 mm
- Power consumption: 24 W

## H\_4xHDBaseT output card



#### 4x RJ45 Gigabit Ethernet ports

Support for single link and dual link output modes, and accompanied audio

This card does not support the fade transition effect.

- Single link output:
  - Four connectors are all available for output.
  - Each connector supports the maximum resolution of 2048x1152@60Hz.
  - Custom resolution:

Max. width: 2560 pixels (2560×983@60Hz)

Max. height: 2560 pixels (884x2560@60Hz)

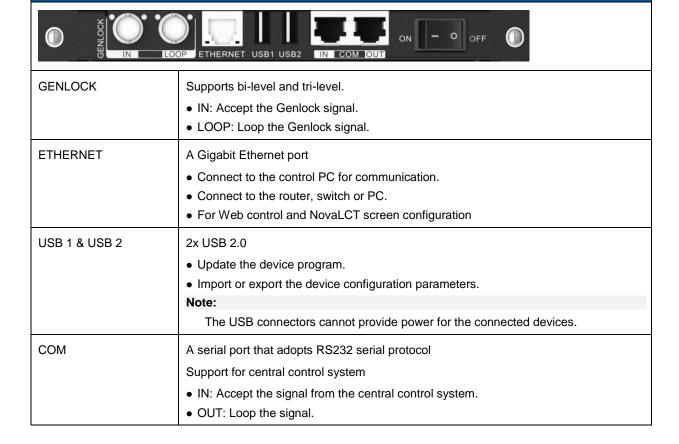
- Supports 8-bit RGB 4:4:4/YCbCr 4:4:4/YCbCr 4:2:2 output.
- Supports 10-bit YCbCr4:4:4 output.
- Dual link input:
  - Connector 2 and 4 are available for output.

Connector 1 copies the output on connector 2, and connector 3 copies the output on connector 4.

 Each connector supports the maximum resolution of 4096×2160@30Hz/3840×1080@60Hz.

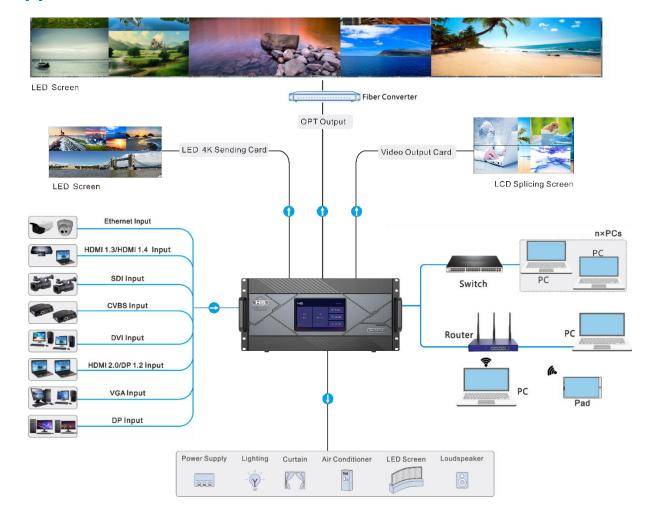
Custom resolution: Max. width: 4096 pixels (4096×1130@60Hz) Max. height: 4096 pixels (1014x4096@60Hz) Supports 8-bit RGB 4:4:4/YCbCr 4:4:4/YCbCr 4:2:2 output. Supports 10-bit YCbCr4:4:4 output. Status LEDs: • Green (on), yellow (flashing): The backend device is connected via the Ethernet cable. Green (off), yellow (off): The backend device or Ethernet cable is not connected. Specifications: • Weight: 500 g • Dimensions: 193 mm x 247.12 mm x 21.15 mm Power consumption: 32 W H\_2xRJ45+1xHDMI1.3 preview card • 2x RJ45 Gigabit Ethernet outputs Connect to the network for monitoring the inputs and outputs. • 1x HDMI 1.3 Connect to a monitor for displaying the monitoring information. Specifications: • Weight: 500 g Dimensions: 193 mm x 247.12 mm x 21.15 mm • Power consumption: 19.5 W

### **H\_Control Card**

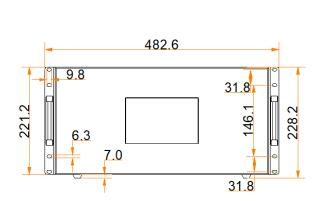


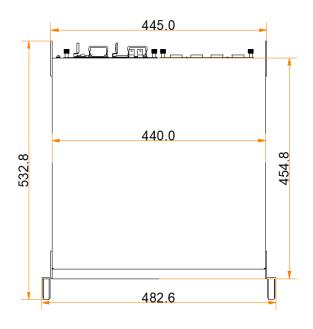
	Note:	
	The COM port cannot be connected to the network (router or switch) or LED cabinet (receiving card).	
Power switch	• - / ON: Power on the device.	
	O / OFF: Power off the device.	
Specifications	• Weight: 500 g	
	• Dimensions: 193 mm × 247.12 mm × 21.15 mm	
	Power consumption: 6.2 W	

# **Applications**



# **Dimensions**





Tolerance: ±0.5 Unit: mm

# **Specifications**

Model		H5	
Rack Unit		5U	
Max. Input Cards		10	
Max. Input Channels		40	
Max. Output Cards		3	
Max. Output Ch	annels	12	
Max. Loading Capacity	H_16xRJ45+2xfiber sending card	31.2 million pixels	
	H_20xRJ45 sending card	39 million pixels	
	H_4xfiber sending card	62.4 million pixels	
Max. Layers		48	
Electrical Specifications	Power connector  Power consumption	100–240V~, 50/60Hz, 10A–5A  Note:  The H5 comes with a single power supply. A redundant power supply is optional.	
Operating	Temperature	400 W 0°C to 45°C	

Environment	Humidity	0% RH to 80% RH, non-condensing	
Storage	Temperature	-10°C to +60°C	
Environment	Humidity	0% RH to 95% RH, non-condensing	
Dhysical	Dimensions	482.6 mm × 532.8 mm × 228.2 mm	
Physical Specifications	Net weight	17 kg (chassis)	
	Gross weight	21.3 kg (chassis)	
Noise Level (typical at 25°C /77°F)		< 45 dB (A)	
	Packing box	780 mm × 615 mm × 345 mm	
		1x Power cord	
		1x RJ45 Ethernet cable	
Packing		1x Grounding cable	
Information	Accessories	1x HDMI cable	
		1x Quick Start Guide	
		1x Certificate of Approval	
		1x Safety Manual	
		1x Custom Letter	

## **Video Source Features**

Input Connector	Color Depth		Max. Input Resolution
HDMI 2.0	8-bit	RGB 4:4:4	4096x2160@60Hz
		YCbCr 4:4:4	8192×1080@60Hz
		YCbCr 4:2:2	
		YCbCr 4:2:0	4096×2160@60Hz
	10-bit	RGB 4:4:4	4096×2160@30Hz
		YCbCr 4:4:4	4096×1080@60Hz
		YCbCr 4:2:2	4096×2160@60Hz
		YCbCr 4:2:0	
	12-bit	RGB 4:4:4	4096×2160@30Hz
		YCbCr 4:4:4	4096×1080@60Hz
		YCbCr 4:2:2	4096×2160@60Hz
		YCbCr 4:2:0	
DP 1.2	8-bit	RGB 4:4:4	4096×2160@60Hz
		YCbCr 4:4:4	8192×1080@60Hz

Input Connector	Color Depth		Max. Input Resolution
		YCbCr 4:2:2	
		YCbCr 4:2:0	Not supported
	10-bit	RGB 4:4:4	4096×2160@30Hz
		YCbCr 4:4:4	4096×1080@60Hz
		YCbCr 4:2:2	4096×2160@60Hz
		YCbCr 4:2:0	Not supported
	12-bit	RGB 4:4:4	4096×2160@30Hz
		YCbCr 4:4:4	4096×1080@60Hz
		YCbCr 4:2:2	4096×2160@60Hz
		YCbCr 4:2:0	Not supported
HDMI 1.4	8-bit	RGB 4:4:4	4096×1080@60Hz
DP 1.1		YCbCr 4:4:4	
		YCbCr 4:2:2	
		YCbCr 4:2:0	Not supported
	10-bit	RGB 4:4:4	2048×1152@60Hz
		YCbCr 4:4:4	
		YCbCr 4:2:2	4096×1080@60Hz
		YCbCr 4:2:0	Not supported
	12-bit	RGB 4:4:4	2048×1152@60Hz
		YCbCr 4:4:4	
		YCbCr 4:2:2	4096×1080@60Hz
		YCbCr 4:2:0	Not supported
HDMI 1.3	8-bit	RGB 4:4:4	2048×1152@60Hz
		YCbCr 4:4:4	
		YCbCr 4:2:2	
		YCbCr 4:2:0	Not supported
	10-bit	RGB 4:4:4	2048×1152@60Hz
		YCbCr 4:4:4	
		YCbCr 4:2:2	
		YCbCr 4:2:0	Not supported

Input Connector	Color Depth		Max. Input Resolution
	12-bit	RGB 4:4:4	2048×1152@60Hz
		YCbCr 4:4:4	
		YCbCr 4:2:2	
		YCbCr 4:2:0	Not supported
SL-DVI	8-bit	RGB 4:4:4	2048×1152@60Hz
DL-DVI	8-bit	RGB 4:4:4	3840×1080@60Hz
VGA	-	RGB 4:4:4	1920×1080@60Hz
CVBS			
3G-SDI	Supports up to 1920×1080@60Hz video inputs.		
	Input resolution and bit depth settings are not allowed.		
	• Supports ST-424 (3G) and ST-292 (HD).		
12G-SDI	Supports up to 4096×2160@60Hz video inputs.		
	Input resolution and bit depth settings are not allowed.		
	• Supports ST-2082-1 (12G), ST-2081-1 (6G), ST-424 (3G) and ST-292 (HD).		

## **Notes and Cautions**

## **Notes For Battery**

- The battery is not intended to be replaced.
- Disposal of a battery into fire or a hot oven, or mechanically crushing or cutting of a battery can result in an explosion.
- Leaving a battery in an extremely high temperature surrounding environment can result in an explosion or the leakage of flammable liquid or gas.
- A battery subjected to extremely low air pressure may result in an explosion or the leakage of flammable liquid or gas.

## **Notes for Installation**

When the product needs to be installed on the rack, 8 screws at least M5\*8 should be used to fix it. The rack for installation shall bear at least four times the total weight of the mounted equipment.

- A. Elevated Operating Ambient If installed in a closed or multi-unit rack assembly, the operating ambient temperature of the rack environment may be greater than room ambient. Therefore, consideration should be given to installing the equipment in an environment compatible with the maximum ambient temperature (Tma) specified by the manufacturer.
- B. Reduced Air Flow Installation of the equipment in a rack should be such that the amount of air flow required for safe operation of the equipment is not compromised.
- C. Mechanical Loading Mounting of the equipment in the rack should be such that a hazardous condition is not achieved due to uneven mechanical loading.
- D. Circuit Overloading Consideration should be given to the connection of the equipment to the supply circuit
  and the effect that overloading of the circuits might have on overcurrent protection and supply wiring.
   Appropriate consideration of equipment nameplate ratings should be used when addressing this concern.
- E. Reliable Earthing Reliable earthing of rack-mounted equipment should be maintained. Particular attention should be given to supply connections other than direct connections to the branch circuit (e.g. use of power strips).

### **FCC Caution**

Any changes or modifications not expressly approved by the party responsible for compliance could void the user's authority to operate the equipment.

This device complies with part 15 of the FCC Rules. Operation is subject to the following two conditions: (1) This device may not cause harmful interference, and (2) this device must accept any interference received, including interference that may cause undesired operation.

Note: This equipment has been tested and found to comply with the limits for a Class A digital device, pursuant to part 15 of the FCC Rules. These limits are designed to provide reasonable protection against harmful interference when the equipment is operated in a commercial environment. This equipment generates, uses, and can radiate radio frequency energy and, if not installed and used in accordance with the instruction manual, may cause harmful interference to radio communications. Operation of this equipment in a residential area is likely to cause harmful interference in which case the user will be required to correct the interference at his own expense.

## **Others**

- This is Class A product. In a domestic environment, this product may cause radio interference in which case the user may be required to take adequate measures.
- Please read the specifications thoroughly and use the product in accordance with the requirements. If you have
  any questions about the specifications, please contact us immediately. If you use the product improperly, not
  following the requirements, or for illegal purposes, you shall be solely responsible for any consequences arising
  therefrom.

### Copyright © 2023 Xi'an NovaStar Tech Co., Ltd. All Rights Reserved.

No part of this document may be copied, reproduced, extracted or transmitted in any form or by any means without the prior written consent of Xi'an NovaStar Tech Co., Ltd.

#### **Trademark**

NOVA 5TAR is a trademark of Xi'an NovaStar Tech Co., Ltd.

#### Statement

Thank you for choosing NovaStar's product. This document is intended to help you understand and use the product. For accuracy and reliability, NovaStar may make improvements and/or changes to this document at any time and without notice. If you experience any problems in use or have any suggestions, please contact us via the contact information given in this document. We will do our best to solve any issues, as well as evaluate and implement any suggestions.

Official website www.novastar.tech Technical support support@novastar.tech